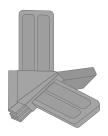


3D textile frame, easy to place fabric with print on one or more sides. This aluminum frame can be used both hanging or standing. By corner pieces mounting is made easy. The cube textile frame creates a lampshade for a stunning effect.

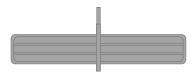
- Suitable for textile printing with silicone strip
- By corner pieces mounting is made easy
- Create a counter or a lampshade, cube profile textileprint
- Ideal for exhibition stands and interior decoration






FK-0710 Each frame is delivered with 8 Cube Connectors.





FK-0715

If the length of the frame is longer than 4 meters, an extension set (FK- 0715) is included.

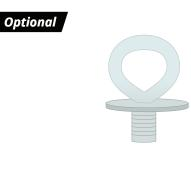


These extension sets can be placed in the channels where the frame is cut in half.






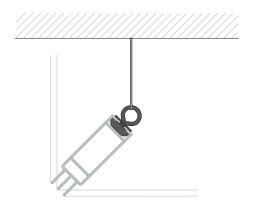
FK-0270 When connecting the stabilizer, first place the lockset in the channel.

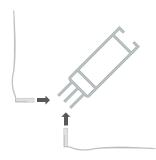


FK-0360 Suspended from ceiling.



Then put the stabilizer (NF- 04438) on the lockset





Place the textile print in the frame. Start with the corners and press the silicone strip in the channel.

